

Multi-Region Registered Entity Coordinated Oversight Program

Ken McIntyre, Vice President and Director of Standards and Compliance Compliance Committee Open Meeting February 7, 2018













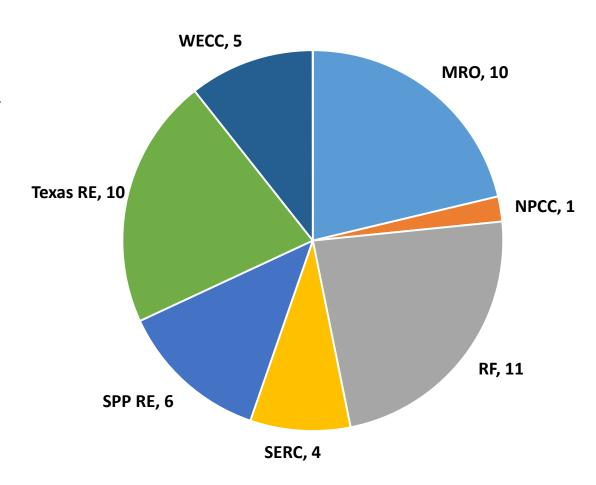
Coordinated Oversight

- The Coordinated Oversight Program (Program) is designed to streamline Electric Reliability Organization (ERO) Enterprise activities for the registered entities that use, own, or operate assets in areas covering more than one Regional Entity's (RE's) territory.
- The intention is to increase efficiency and eliminate unnecessary duplication of administrative tasks.
- Lead REs (LREs) and Affected REs collaborate toward effective, consistent, and efficient implementation of the Program.





 47 Multi-Region Registered Entity (MRRE) Groups in Coordinated Oversight (231 registered entities)



Distribution of 47 MRRE Groups by LRE



- 2016 MRRE survey for registered entities in Coordinated Oversight
 - Support and encouragement for program success
 - o 97 percent overall program satisfaction
 - Opportunities
 - Establish expectations
 - Coordination and communication



2016 and 2017 Key Activities

- ERO Enterprise Guide for MRREs in Coordinated Oversight
- Templates
 - MRRE Spot-Check and Audit Notification Letter
 - MRRE Spot-Check and Audit Report
- Periodic data submittal schedule
- MRRE monitoring engagement schedule
- 2017 follow-up survey
- Outreach
 - 2017 Standards and Compliance Workshop
 - Frequently Asked Questions

2017 Survey Results



- Appreciation for the increased coordinating efforts
 - 98 percent overall program satisfaction
- Opportunities
 - Inherent Risk Assessment coordination
 - Coordinated, seamless data submittal
 - Self-Report
 - Periodic data submittals
 - Stakeholder communications and education



- Public posting of Coordinated Oversight procedure
- Continued training for ERO Enterprise staff
- Include MRRE-specific questions in post-audit feedback survey
- Industry outreach
- NERC Oversight





Questions and Answers






2017 Compliance Monitoring and Enforcement Program Annual Report

Andrea Koch, Senior Director of Reliability Assurance
Sonia Mendonca, Vice President, Acting General Counsel and Corporate Secretary, and
Director of Enforcement
Compliance Committee Open Meeting
February 7, 2018

RELIABILITY | ACCOUNTABILITY











Compliance Monitoring Highlights

- Inherent Risk Assessment (IRA)
 - Regional Entities (REs) completed IRAs for 80 percent of all registered entities.
 - IRAs are complete for all Reliability Coordinators, Balancing Authorities, and Transmission Operators.
- Internal Controls
 - Enhanced Internal Controls Guide
 - Standardized approach for documenting reviews
 - Outreach



Compliance Monitoring Highlights

- 2018 Compliance Monitoring and Enforcement Program (CMEP)
 Implementation Plan (IP)
 - Eight risk elements
 - CMEP IP posted in September
 - Regional IPs posted in November
 - 2019 CMEP IP enhancements
- Program Alignment
 - Issues and Recommendations Tracking
 - Regional Program Information Matrix
 - Consistency Reporting Tool
 - Outreach



Compliance Guidance

- Implementation Guidance
 - 20 Endorsed, 10 Non-endorsed, 1 Retired, and 10 Open
- New Pre-qualified Organization request
- Legacy Guidance Documents
- Outreach

2018 Priorities

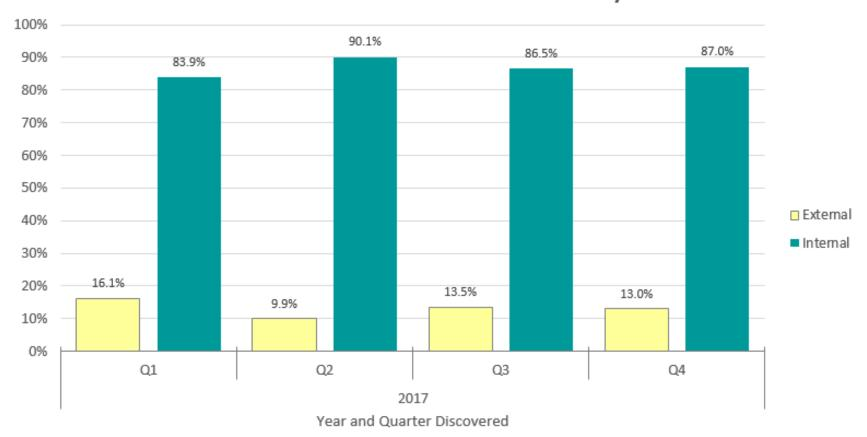


- Electric Reliability Organization (ERO) Enterprise Program Alignment Process
- Coordinated Oversight of Multi-Region Registered Entities (MRREs)
- Internal Controls
- CMEP IP
- CMEP Technology Project



Self Identification of Noncompliance Remains Strong

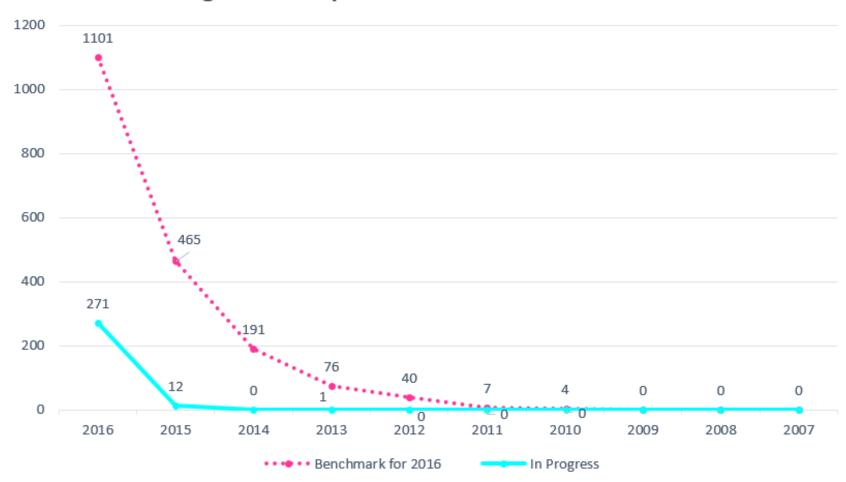
Percent Internal and External Discovery





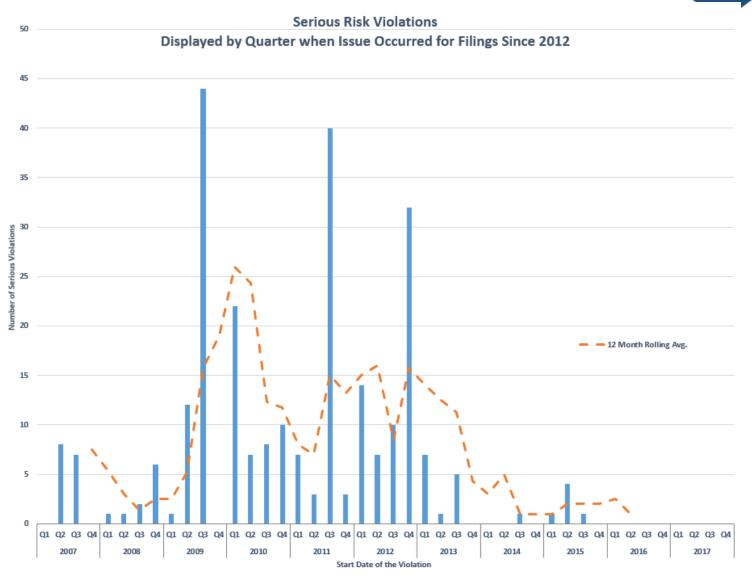
Continued Progress in Mitigation

Mitigation Completion Status for Pre-2017 Cases





Serious Risk Violations Remain a Small Percentage of the Total

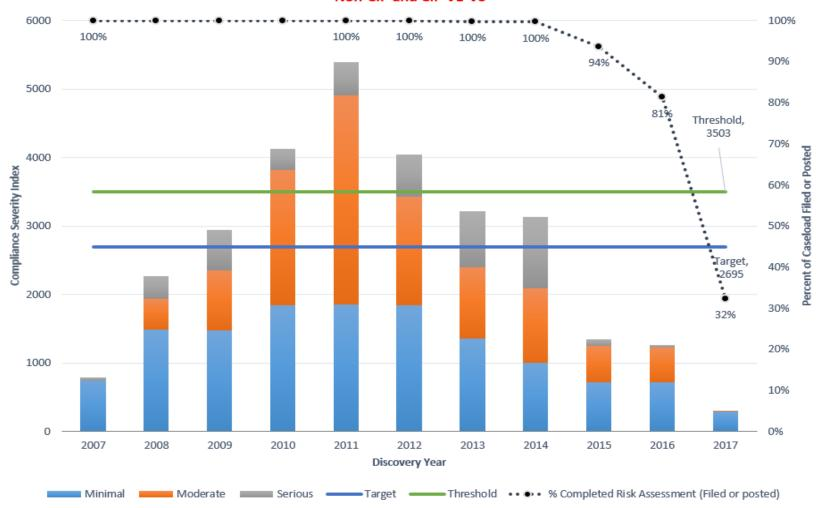




Compliance Severity Risk Index

ERO Enterprise Compliance Severity Index



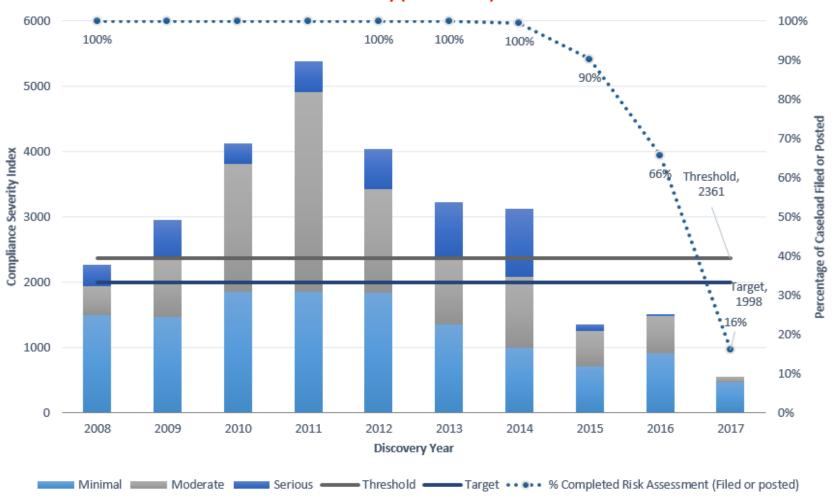




Compliance Severity Risk Index

ERO Enterprise Compliance Severity Index

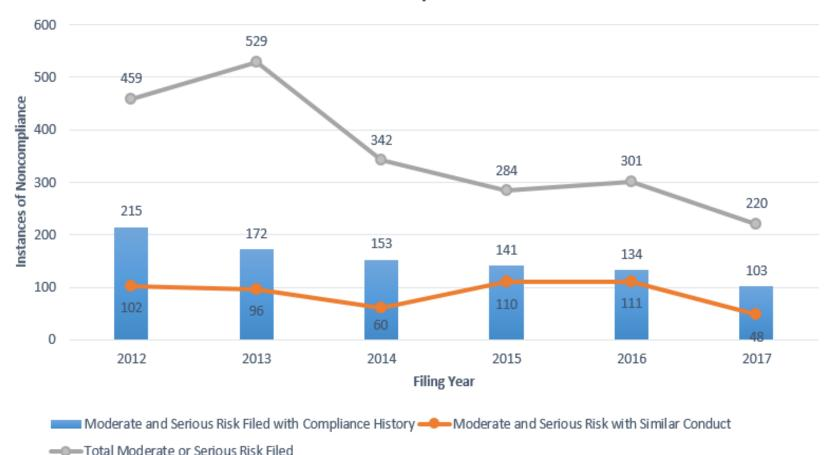
CIP Only (All Versions)





Repeat Violations Trended Down

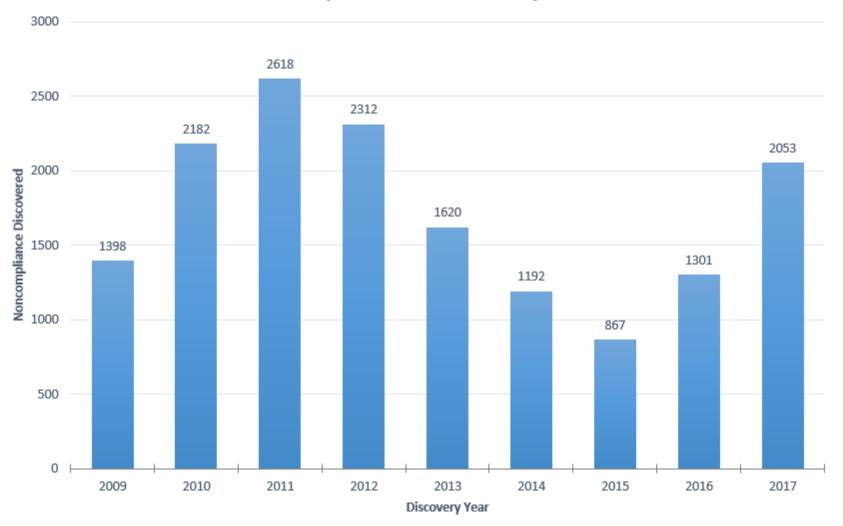
Compliance History for Moderate and Serious Risk Noncompliance





Trends to Watch: Increase in New Noncompliance

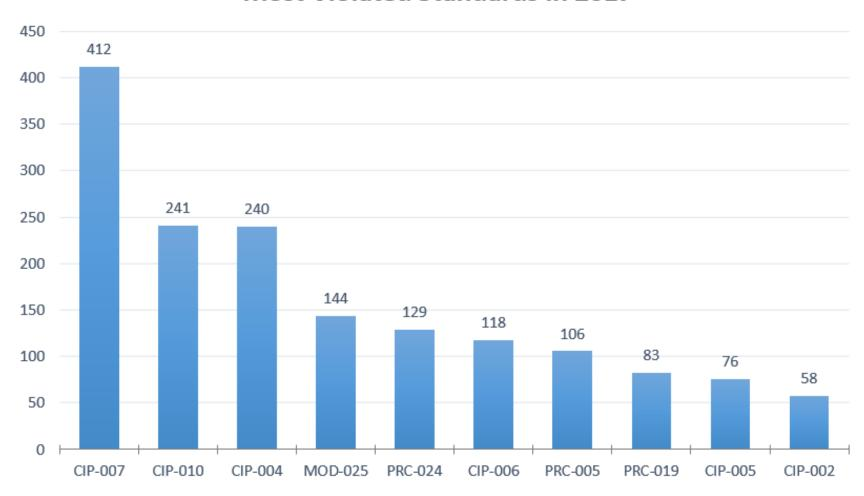
Noncompliance Discovered by Year





Trends to Watch: Most Violated Standards

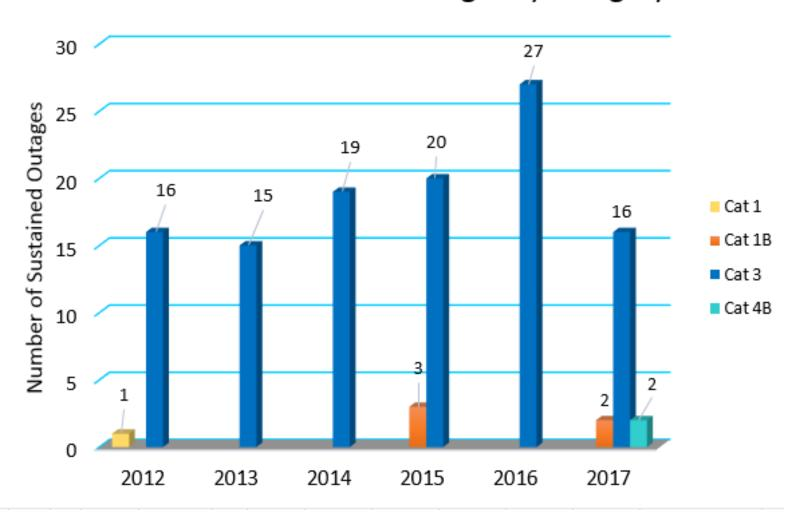
Most Violated Standards in 2017







Number of Sustained Outages by Category







Questions and Answers

